# **Control Point**

MODEL	SENSORS		
	TEMPERATURE	CO <sub>2</sub>	HUMIDITY
CP-DISP-B/W*	•		
CP-C-DISP-B/W*	•	•	
CP-H-DISP-B/W*	•		•
CP-HC-DISP-B/W*	•	•	•

<sup>\*</sup>B/W: all panels are available in black or white, which is reflected in the last letter of the product code, e.g., CP-H-DISP-B or CP-C-DISP-W.



### **APPLICATION AND USE**

Control Point is a wall panel with a 2.6'' LCD display and four buttons for fan control, occupancy, and temperature setpoint. The panel has a built-in temperature sensor and, optionally, humidity and/or  $CO_2$  sensors. The Control Point panel is powered with 24 V AC/DC and has a built-in RS485 port (Modbus RTU/ASCII, BACnet MS/TP). The use of open communication protocols allows to connect the panel with any controller supporting Modbus RTU/ASCII or BACnet MS/TP. Together with the Comfort Managenet zone controllers, the panel allows to adjust basic parameters such as a temperature setpoint, fan speed, FCU mode, and others. Thanks to a built-in USB port, there is a possibility to configure the panel without a power supply. The Control Point panel has a modern design and is available in two colors, black and white.

#### **FEATURES**

- Modern and smart design
- · Intuitive management
- Ease of installation and configuration
- Multiprotocol interface Modbus RTU/ASCII and BACnet MS/TP
- Ultimate flexibility
- Free software: iC Tool & iSMA Configurator

- 2.6" LCD display with backlight
- Temperature sensor as a standard, humidity and CO<sup>2</sup> sensors as an option
- RS485 interface
- DIP switches for configuration
- 7 user-defined menu categories
- Flush wall box 60 mm, US 1-gang electrical outlet box

## **TECHNICAL CHARACTERISTICS**

DESCRIPTION		CONTROL POINT	
Power supply –	Voltago	24 V DC ± 20%	
	Voltage	24 V AC ± 20%	
	Power consumption	0.6 W at 24 V DC, 1.8 VA at 24 V AC - panels without CO2 sensor 0.9 W at 24 V DC, 2.5 VA at 24 V AC - panels with CO2 sensor	
Built-in sensors	Temperature sensor	10k NTC type, range: 0-50°C, accuracy: ± 0.5°C, resolution: ± 0.1°C	
	Humidity sensor (applies to version with humidity sensor)	Range: 0-100% RH, accuracy: ± 2% RH in range 10-90% RH, resolution: ± 1% RH	
	CO <sub>2</sub> sensor (applies to version with CO <sub>2</sub> sensor)	Range: 400-2000 ppm, accuracy: 50 ppm + 5% of reading	
COM1	RS485 interface	Up to 128 devices	
	K3463 IIIteriace	Half- duplex	
	Communication protocols	Modbus RTU/ASCII, BACnet MS/TP	
	Ports	2 RJ45 + screw connector	
	Baud rate	2400-115200	

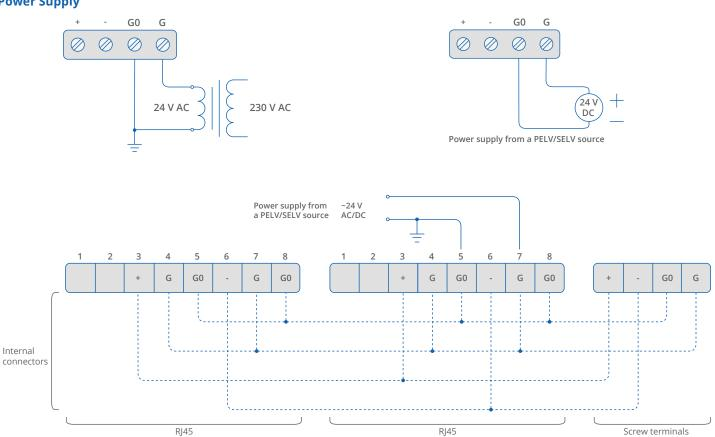
The performances stated in this sheet can be modified without any prior notice.



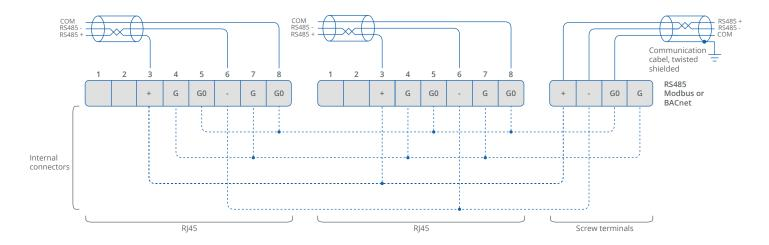
DESCRIPTION		CONTROL POINT	
USB1	Туре	USB type C	
USBI	Power supply	5 V DC	
Front panel	Display	LCD 2.6"	
Front panel	Buttons	4 buttons (up +, down -, fan, occupancy)	
Ingress protection	IP rating	IP20 for indoor installation	
T	Operating	From 0°C to +50°C (32°F to 122°F)	
Temperature —	Storage	From -40°C to 85°C (-40°F to 185°F)	
Humidity	Relative	From 5% to 95% RH (without condensation)	
Screw	Туре	Removable screw terminals	
connector	Maximum cable size	1.5 mm <sup>2</sup> (2616 AWG)	
Housing	Material	Plastic, self-extinguishing ABS	
	Mounting	Flush wall box 60 mm; US 1-gang electrical outlet box	
	Width	86.30 mm/3.40 in	
Dimensions	Lenght	129.30 mm/5.10 in	
	Height	24.80 mm/0.98 in	

## **WIRING DIAGRAMS**

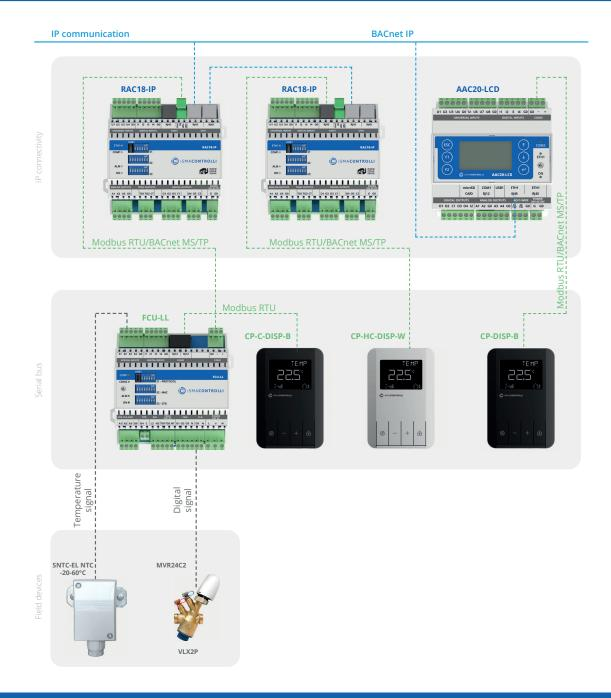
## **Power Supply**



## **Communication**



## **APPLICATION EXAMPLE**

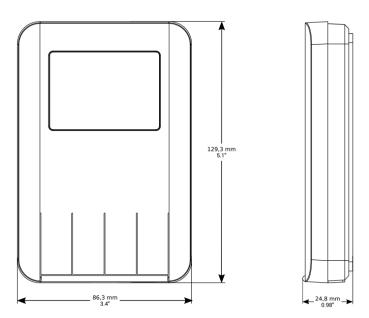


www.ismacontrolli.com



iSMA Configurator - configuration tool for non-programmable iSMA CONTROLLI devices

## DIMENSIONS [mm, in]



iSMA CONTROLLI S.p.A. - Via Carlo Levi 52, 16010 Sant'Olcese (GE) - Italy | support@ismacontrolli.com