# **Touch Point**



MODEL	DISPLAY	SENSORS		
		TEMPERATURE	CO <sub>2</sub>	HUMIDITY
TP-B/W*		•		
TP-C-B/W*		•	•	
TP-H-B/W*		•		•
TP-HC-B/W*		•	•	•
TP-DISP-B/W*	•	•		
TP-C-DISP-B/W*	•	•	•	
TP-H-DISP-B/W*	•	•		•
TP-HC-DISP-B/W*	•	•	•	•



<sup>\*</sup>B/W: all panels are available in black or white, which is reflected in the last letter of the product code, e.g., TP-H-DISP-B or TP-C-W.

### **APPLICATION AND USE**

The Touch Point is a modern comfort management wall panel with two most popular open communication protocols: Modbus RTU/ASCII and BACnet MS/TP. The Touch Point is available in different configurations of sensors (temperature, CO<sub>2</sub>, and humidity), colors, versions with or without display, and touch buttons. The panel can be configured using the iSMA Configurator software or Modbus registers/BACnet objects. It fits most of standardjunction boxes in Europe and can easily be installed using a wall back box.

### **FEATURES**

- Modern and smart design
- Intuitive management
- Ease of installation and configuration
- Multiprotocol interface
- Ultimate flexibility
- Free software: iSMA Tool & iSMA Configurator
- Five touch function buttons

- RS485 interface
- Modbus RTU/ASCII and BACnet MS/TP
- Temperature sensor as a standard, humidity and  ${\rm CO_2}$  sensors as an option
- USB type C interface
- DIP switches for configuration
- Buzzer
- Navigation RGB LED

## **TECHNICAL CHARACTERISTICS**

DESCRIPTION		TP	
Power supply -	Voltage	20-34 V DC	
	Voltage	24 V AC ± 20%	
	Power consumption	0.5 W at 24 V DC, 0.75 VA at 24 V AC Up to 1 W peaks in max. configuration	
Built-in sensors	Temperature sensor	10k NTC type, range: 0-50°C, accuracy: ± 0.5°C, resolution: ± 0.1°C	
	Humidity sensor (applies to version with humidity sensor)	Range: 0-100% RH, accuracy: ± 2% RH in range 10-90% RH, resolution: ± 0.1% RH	
	CO <sub>2</sub> sensor (applies to version with CO <sub>2</sub> sensor)	Range: 400-4000 ppm, accuracy: ± 30 ppm	
COM1	RS485 interface	Up to 128 devices	
	KS485 INTERIACE	Half- duplex	
	Communication protocols	Modbus RTU/ ASCII, BACnet MS/TP	
	Ports	2 RJ45 + screw connector	

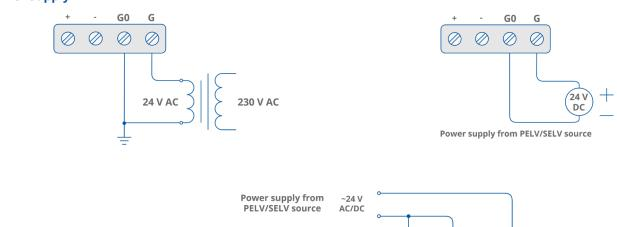
The performances stated in this sheet can be modified without any prior notice.

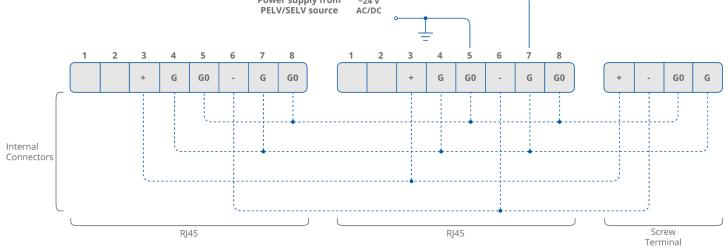


DESCRIPTION		TP	
COM1	Baud rate	2400-115200	
USB1	USB 2.0	USB type C	
Front panel	Surface	White/black glass	
	Display (applies to version with display)	TFT 0.96"	
	Backlight	3 intenisty modes	
	Buttons	5	
		3 blue and 3 red for temperature	
	150	3 white for fan	
	LED	1 white for occupancy	
		1 configurable RGB	
Ingress protection	IP rating	IP20 for indoor installation	
Temperature —	Operating	From 0°C to +40°C	
	Storage	From -40°C to +70°C	
Humidity	Relative	From 5% to 95% RH (without condensation)	
Screw connector	Туре	Removable screw terminals	
	Maximum cable size	1.5 mm² (2416 AWG)	
Housing	Material	Plastic, self-extinguishing ABS	
	Mounting	Standard 60 mm wall back box	
Dimensions	Width	86.00 mm/3.39 in	
	Lenght	86.00 mm/3.39 in	
	Height	14.50 mm/0.57 in	

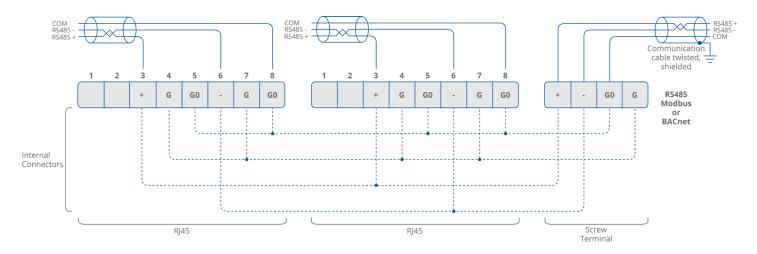
## **WIRING DIAGRAMS**

# **Power Supply**

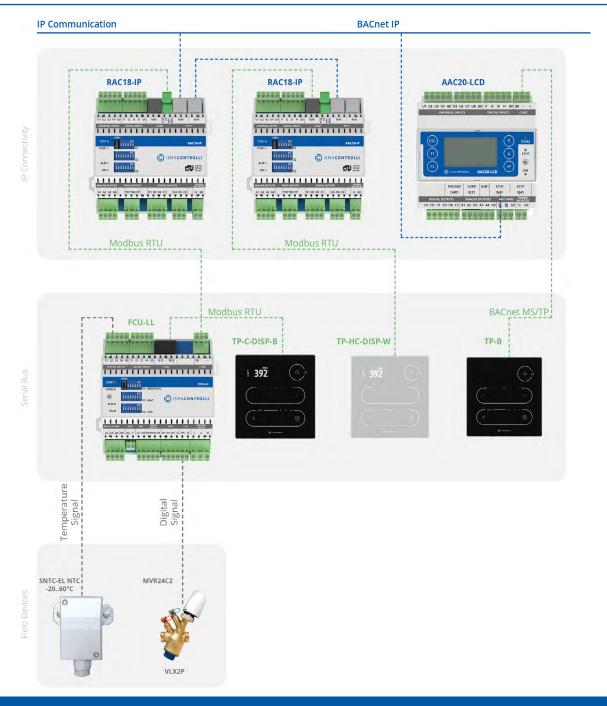




### **Communication**



## **APPLICATION EXAMPLE**

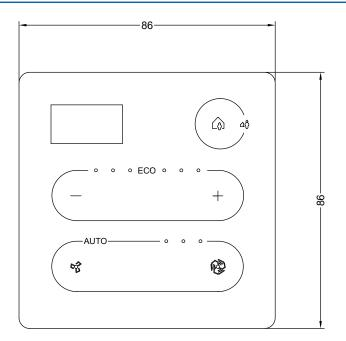


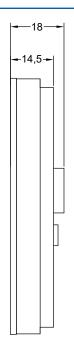
www.ismacontrolli.com



iSMA Configurator - configuration tool for non-programmable iSMA CONTROLLI devices

# **DIMENSIONS** [mm]





iSMA CONTROLLI S.p.A. - Via Carlo Levi 52, 16010 Sant'Olcese (GE) - Italy | support@ismacontrolli.com